

## How to Develop and Maintain a Resilient Mindset

### Bringing a compassion focused approach

Michele Lorimer, Principal Lead

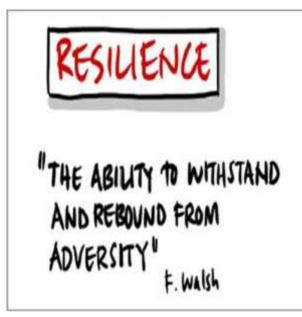


### Aims for today's session

- Introduce you to the compassion focused approach to resilience
- Apply the model to understand ourselves and others
- Provide a space to reflect, share and learn

### What is 'Resilience'?

#### \*People are <u>not</u> either resilient/non-resilient.



Our ability to 'bounce back' varies over time and can be affected by lots of different factors (e.g. emotional, physical, social, environmental etc.) in any given moment.

What we can cope easily with on one day may test us to the limit emotionally on another.



### **Compassion Focussed Approach** Threat Mode Drive Mode Nuclus Accumbens Dopamine Amygdala Soothe Mode Adrenaline Cortisol Prefrontal Cortex Opiates Oxytocin

© Dr Ellie Caldwell



Evolved to **protect** and **defend** from possible threat.

Involves one or more uncomfortable emotions like fear, anger, guilt, disgust etc.

Directs our behaviour to **deter, evade** and **alleviate** sources of threat.



Assumes we are **'better safe than sorry'** – so if something might be a problem, we assume that it is.

Directs our attention to **detect** and **monitor** threat (filtering out everything else).

When over-activated (in threat mode too much for the needs of the situation), it can leave us reactive, preoccupied and paranoid.

© Dr Ellie Caldwell

Drive Mode

Evolved to drive us to seek resources and rewards.

Involves one or more **pleasant energetic emotions** like excitement, curiosity, confidence, achievement etc.

Directs our behaviour to **push** and **strive** for what we want or need.



Gives us energy and focus – Keeps our 'eyes on the prize'.

Directs our attention to **seek** and **obtain** the object of our focus.

When over-activated (in drive mode excessively or exclusively), we can be compulsive, impulsive, restless, impatient, burnt out etc.

# Soothe Mode

Evolved to help us to **rest, reset** and **think**.

Involves one or more **pleasant calm emotions** – safety, connection, ease.


Allows us to sleep, digest food, repair our bodies, nurture and use our relationships, think calmly and clearly.

Directs our attention to the **bigger picture** – noticing and reflecting on what's important.

When over-used, we can become **inactive**, **directionless**, **stagnant** etc.

Directs our behaviour to pause, connect and regulate excess physical and emotional arousal in ourselves and others.

# Compassionate communication and understanding



Reflections

How does this model help you understand some of your own and other people's reactions?

Can you think of times you have been in drive or threat mode when it hasn't been helpful?

What sets off your threat system and how does that impact on how you think, feel, behave?



#### Monitor the Compassion in Your Life

#### Self to Other


#### **Other to Self**



#### Self to Self

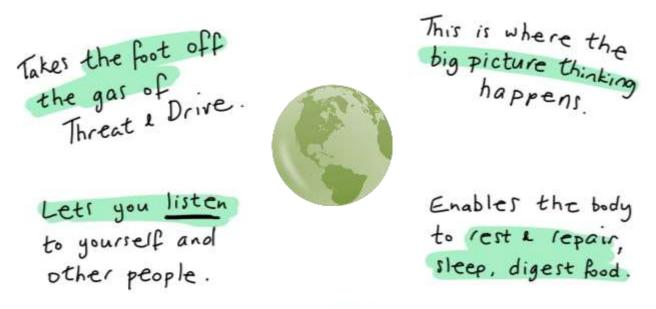
#### Know What Activates Your Soothe System

Pause



What are yours?

# The power of soothe mode



SOOTHE MODE IS NOT AN OPTIONAL EXTRA

# Investing in soothe

Develop routines of caring for your body & mind.

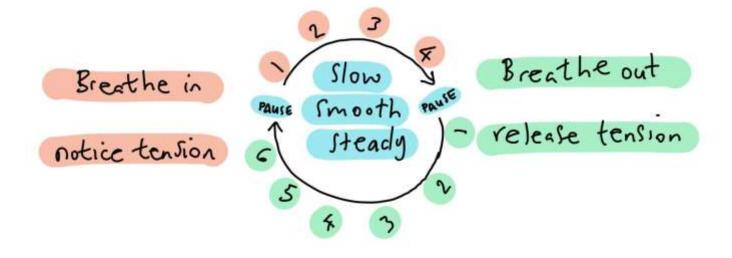
Work to build relationships where communication can happen and conflict is not catastrophic. Build work practices with breaks, pauses and time for reflection.

Notice and adjust your self-talk to develop a

calm, wise "inner wach".




### Instant access soothe



### Compassionate communication and

### understanding



### Using the model for yourself and others

#### Yourself

Get to know your threat triggers e reactions.

Dial down threat mode - just because it feels right doesn't mean it's useful.

Be selective with drive - it can get in The way of thinking and listening.

Do not rely on assumptions - they will be sheved and incomplete.

#### the space between

Minimise the need for anyone to resort to interpretations, mind-reading, reading between lines, filling in blanks.

Actively seek to create safety and not be a source of threat.

Monitor your tone and non-verbals - how do you come across? Are you triggering threat systems? Other people

Approach people from a stance of curiosity -

- · what mode are they in ?
- · where might this behaviour be coming from?
  - · How might I be making this worse ?
  - · How can thelp then feel heard and boothed?

### Reflections

How could you make adjustments to your routine to help keep your systems in balance?

How could you bring your soothe system online more often to help you rest, think, re-set and act calmly?

How could you help create feelings of safety in other people so they can think and act more effectively?



This resource may be made available, in full or summary form, in alternative formats and community languages. Please contact us on **0131 656 3200** or email **altformats@nes.scot.nhs.uk** to discuss how we can best meet your requirements.



NHS Education for Scotland Westport 102 West Port Edinburgh EH3 9DN www.nes.scot.nhs.uk

© NHS Education for Scotland 2023. You can copy or reproduce the information in this resource for use within NHSScotland and for non-commercial educational purposes. Use of this document for commercial purposes is permitted only with the written permission of NES.